TOTAL KNEE® 2000







Total Knee 2000 offers shock absorption, comfort and a natural gait. Mid-swing shortening offers increased toe clearance during swing and the 3-phase hydraulic swing control accommodates changes in walking speed. Plus, the adjustable stance flexion feature mimics the knee flexion that occurs during early stance.

- Polycentric knee with geometric locking system.
- Swing control adjustments through 3-phase (3-valve) hydraulic system.
- Adjustable stance flexion.
- Adjustable extension promoter.
- Low build height, useful for long transfemoral limbs or knee disarticulation.



Patient Profile:		
Amputation Level:	Transfemoral and Knee Disarticulation	
Impact Level:	Moderate to High	
Maximum Patient Weight:	100kg (220lbs)	

Product Information:		
Build Height:	174mm (6 17/20")	
Weight of Knee:	0.71kg (0.57lbs)	
Flexion:	Stop at 150°	





INCREASED GROUND CLEARANCE



GEOMETRIC LOCK





MULTI SPEED



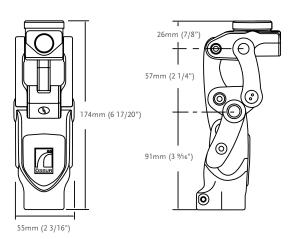




EXTENSION ASSIST

SOCKET CONNECTOR ADAPTATION

CLEARANCE



KITS

Part# Description		
2000	Total Knee 2000*	
2000-KE	Total Knee 2000 w/4-prong socket adapter	
2000-OS Total Knee 2000 w/male pyramid adapter		

^{*}The knee comes with the red bumper fitted.

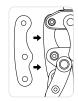
TOTAL KNEE® 2000

KITS

BACK LINK (POSTERIOR LINKAGE)

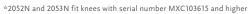
Part#	Description
2000ssb	Total Knee 2000 with high load back link

Note: There is an additional charge for these special back links.



COSMETIC FINISHING

Picture	Part#	Description	
1	2047	2047 Shin Fairing, Black	
2	2052	2052 Knee Cap, Small, Black	
2	2052N	2052N Knee Cap, Small Black, New*	
3	2053	Knee Cap, Large, Beige	
3	2053N	Knee Cap, Large, Beige, New*	









COMPONENTS

BUMPER KIT

Part#	Description
2000-Kit	A complete set of bumpers and shims

Includes:

- 1 Bumper of each durometer:1 Shim 0.38mm1 Shim 0.76mm

BUMPER COVER

Part#		Description
	2059	Bumper cover for Total Knee 1900 and 2000

EXTENSION PROMOTER

Part#	Description	
1905	Assists in limiting heel rise and moving the knee into a fully extended position	

EXTENSION ASSIST

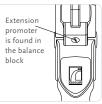
Part#	Description			
2070S	Fully assembled extension assist with yellow (regular) spring inserted			

Includes:

- Blue spring (firm)
 Red spring (extra firm)









TOTAL KNEE® 2000

COMPONENTS

TOTAL KNEE ADAPTERS

Picture	Part#	Description	Material	Weight Limit		Weight	
1.	A-114040	4- Prong Socket Adapter	Stainless Steel	166kg	365lbs	158g	4oz
2.	A-122300	Euro 4-Hole Adapter	Aluminum	125kg	275lbs	70g	2.5oz
3.	A-834300	Male Pyramid Adapter	Stainless Steel	100kg	220lbs	111g	3.9oz
3.	A-835300	Male Pyramid Adapter	Titanium	166kg	365lbs	80g	2.8oz
4.	A-845300	Female Pyramid Adapter	Titanium	166kg	365lbs	85g	3oz







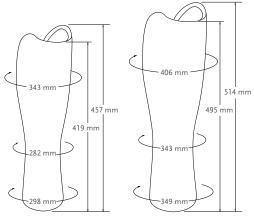


COSMETIC FINISHING FOR TOTAL KNEE

DISCONTINUOUS COSMETIC FOAM

Part#	Description
2075R	Cosmetic Foam Cover, Regular - for use with Total Knee 1900 and 2000
2075L	Cosmetic Foam Cover, Large - for use with Total Knee 1900 and 2000

- Beige toned
 Designed to fit over Total Knee® Range
 Designed to fit left or right
 Internally shaped to accommodate knee cap, shin ferrule and 30mm tube



Part# 2075R Regular

Part# 2075L Large